











# **STEEL CABLE MANAGEMENT**

As a British manufacturer of cable management products Tamlex is uniquely placed, with nearly 50 years experience and expertise. Tamlex has a comprehensive product portfolio ranging from floor service boxes to power and lighting trunking systems.

As a design orientated manufacturer, Tamlex has established many standard product ranges as well as special products to suit individual installation circumstances that incorporate features and benefits for the installer.

At Tamlex we strive for excellence in providing cable management products to our expanding customer base. We place a high value on minimising the impact to the environment and are committed to the maintenance and improvement of environmental practice in our day to day operations as a manufacturer and distributor.





Tamlex continues to innovate with its enhanced new range of FastConnect basket tray and accessories. Tamlex offers a comprehensive range of basket tray solutions for both power and data installation.

The range has been designed to help reduce installation time on-site and therefore save you money.

The Tamlex FastConnect basket tray system is quick and easy to assemble with no tools required thanks to its patented removable coupler which adds strength and rigidity.

- Safety edges to prevent cable damage and personal injury
- Corrosion resistance, can be used in harsh environments
- Strong, lightweight and simple to install
- Excellent safe working load capabilities
- Meets and exceeds EN61537 standard for electrical continuity
- Pre-fabricated bends available as standard





# THE TEOMINECT BASKET TRAY



# **FASTCONNECT AS EASY AS 1-2-3**







2



# THST CONNECT )

**BASKET TRAY** 

The FastConnect Patented coupler allows for sections of basket tray to be simply joined together without tools in record time.

#### TYPE OF MATERIAL:

METAL (C4D steel wire, UNE-EN 16120-2:2012) Ultimate tensile strength: 70kg/mm2 Yield strength: 60 kg/mm2

#### **COATING:**

ELECTRO ZINC (EZ) in accordance with UNE-EN 2081 :2010

Zn minimum thickness:  $12 \,\mu\text{m}$ .





C6 corrosion resistance



#### **ADVANTAGES:**

- Labour Saving Strong, lightweight and simple to install
- Cost Savings Does not require screws, bolts or other accessories
- Convenience FastConnect couplers are pre-installed during manufacture
- Versatile The FastConnect coupler can be easily removed and repositioned if necessary
- Compliance In accordance with standard BS EN 61537:2007
- Stronger Mechanical strength increased up to 22%
- Safer Rounded terminations of rods to reduce risk of cable damage
- Efficient Substantial improvement in electrical continuity

CAT. NO.	W (mm)	D (mm)	L (m)
BTF60/60	60	60	3
BTF100/60	100	60	3
BTF150/60	150	60	3
BTF200/60	200	60	3
BTF300/60	300	60	3
BTF400/60	400	60	3
BTF600/60	600	60	3

Not FastConnect

**FASTCONNECT FASTCONNECT** 

**THST CONNECT** 

**FusiConnect** (TusiConnect)

**FASTCONNECT** 



- 60mm depth as standard
- Steel wire frame 4.0 mm diameter
- Can be powder coated to any colour
- The FastConnect coupler can be easily removed and repositioned if necessary























**PRE-FABRICATED BENDS** 

### 90° GRID ELBOW BENDS

#### **COATING AND TREATMENT:**

ELECTRO ZINC (EZ) in accordance with UNE-EN 2081 :2010 Zn minimum thickness 12  $\mu$ m.

Corrosion Resistance / Minimum 550 hours in the corresponding lab test according to standards.

#### TYPE OF MATERIAL:

METAL (C4D steel wire, UNE-EN 16120-2:2012) Ultimate tensile strength: 70kg/mm

Yield strength: 60 kg/mm



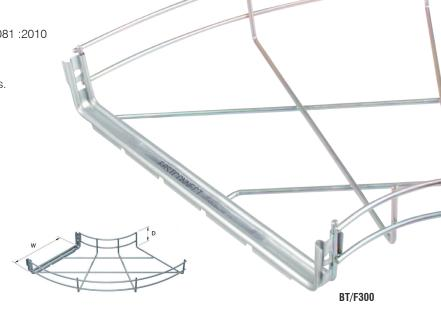




## **PRE-FABRICATED BENDS**

CAT. NO.	W (mm)	D (mm)
BT/FE100	100	60
BT/FE150	150	60
BT/FE200	200	60
BT/FE300	300	60







# ADDITIONAL FASTCONNECT COUPLER

DESCRIPTION	CAT. NO.
100 mm FastConnect basket tray coupler	BT/FC100
150 mm FastConnect basket tray coupler	BT/FC150
200 mm FastConnect basket tray coupler	BT/FC200
300 mm FastConnect basket tray coupler	BT/FC300
400 mm FastConnect basket tray coupler	BT/FC400
600 mm FastConnect basket tray coupler	BT/FC600
, 1	

The FastConnect Patented coupler allows for cut sections of basket tray to be simply joined together without tools in record time.



BT/FC150

# **FRET CONNECT** SUPPORT BRACKETS

### **FASTCONNECT "L" SHAPE SUPPORT BRACKETS**









#### **WORKS WITH:**

All Basket Tray (except 60×60 models). Steel Cable Trays - Solid or Perforated.

CAT. NO.	W (mm)	D (mm)	A (mm)
BT/LB100	170	155	70
BT/LB150	220	155	70
BT/LB200	270	155	70
BT/LB300	370	165	70
BT/LB400	470	175	70

The distance between supports is of 1.2 m and the maximum load is of 10Kg/m

### **FASTCONNECT "C" SHAPE SUPPORT BRACKETS**









#### WORKS WITH:

All Basket Tray (except 60×60 models). Steel Cable Trays - Solid or Perforated.

CAT. NO.	W (mm)	D (mm)	A (mm)
BT/CB100	170	215	70
BT/CB150	220	215	70
BT/CB200	270	215	70
BT/CB300	370	215	70
BT/CB400	470	215	70

The distance between supports is of 1.2 m and the maximum load is of 10Kg/m

- Support directly on the wall or ceilings, thus preventing potential harm in the anchorage area
- For fastening basket tray: simple, fast and secure fastening with no need for additional bolts or hold down clamps
- For fastening steel cable tray: direct fastening with self-tapping screws, no need for bolts
- Available with a new HR finish (highly resistant against corrosion). Class 8

## LIGHT DUTY FASTCONNECT BASKET TRAY BRACKET









#### FOR MOUNTING ON:

Walls. Ceilings.

#### ADVANTAGES:

Tongue system, no additional bolts required.

CAT. NO.	W (mm)	D (mm)
BT/LDS60	60	110
BT/LDS100	100	133

The distance between supports is of 1.2 m and the maximum load is of 2Kg/m

# FINSTEONNECT FIXING ACCESSORIES





Sold in 50's

DESCRIPTION CAT. NO. PACK QTY.

Union clamp assembly





DESCRIPTION CAT. NO.

Side suspension clip BT/SS





DESCRIPTION CAT. NO. Hold down clamp BT/HD





**BT/UC** 50

For BTF60/60 CAT. NO.

DESCRIPTION Hold down support BT/HD60











DESCRIPTION CAT. NO. Wall bracket BT/WB





DESCRIPTION CAT. NO. Conduit feed plate 20/25 mm BT/CA













DESCRIPTION CAT. NO. Fast fix bracket BT/FX60





DESCRIPTION CAT. NO. PACK QTY. BT/EC Earth terminal clamp 50





DESCRIPTION CAT. NO. 60 mm fillet / divider (3 m) BT/FT





Plastic support

DESCRIPTION CAT. NO. BT/FF Tray floor foot





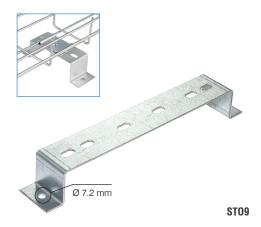
Plastic support

CAT. NO. DESCRIPTION Cable support drop out plate **BT/CS** 

Special fixing accessories and supports can be made upon request

### **STAND OFF BRACKETS**

CAT. NO.	W (mm)	H (mm)
STO2	50	40
STO3	75	40
STO4	100	40
STO6	150	40
STO9	225	40
STO12	300	40
STO18	450	40
STO24	600	40



# **SUSPENSION FRAME**

Use with threaded rod and fasteners to form a trapeze hanger to suspend 100 mm to 600 mm wide basket tray from the ceiling. Incorporates a slot push fit design for speedy fitting. Supplied singly without fasteners.

DESCRIPTION	CAT. NO.
100 mm FastConnect suspension frame	BT/SF100
150 mm FastConnect suspension frame	BT/SF150
200 mm FastConnect suspension frame	BT/SF200
300 mm FastConnect suspension frame	BT/SF300
400 mm FastConnect suspension frame	BT/SF400



# **BASKET TRAY PUSH FIT LID**

- Cover eliminates dirt and dust build-up on cables
- Provides physical protection for cables
- To mount the cover no accessories are needed fixed by Push Fit design

DESCRIPTION	CAT. NO.	W (mm)	D (mm)
100 mm Basket tray 3 m push fit lid	BT/L100	100	10
150 mm Basket tray 3 m push fit lid	BT/L150	150	10
200 mm Basket tray 3 m push fit lid	BT/L200	200	10
300 mm Basket tray 3 m push fit lid	BT/L300	300	10
400 mm Basket tray 3 m push fit lid	BT/L400	400	10
600 mm Basket tray 3 m push fit lid	BT/L600	600	10
Standard length - 3 metres.			







Minimum working temperature Maximum working temperature

According to standard

60 mm FastConnect Basket Tray

-40°c

+150°c

BS EN 61537

#### MATERIAL

#### Electrogalvanised (ELECTRO ZINC/EZ)

A steel base coated with a zinc layer by electrolysis, by means of submerging the lengths in a bath composed of a zinc solutions, in accordance with BS EN ISO 2081. Depending on the type of zinc layer, it will have a different degree of protection on the steel, avoiding corrosion and enhancing the visual appearance of the length. This treatment is carried out once the length has been welded.

The IEC 61537 Standard classifies the degree of resistance to corrosion of the system's components depending on the steel's electrolytic covering, belonging to Class 1 those with a minimum thickness of  $5\mu m$  and to Class 2 those of  $12\mu m$ . Tamlex uses Class 6 as its standard material for its basket tray in order to guarantee the quality of its products against corrosion. This treatment is used in dry environments free of pollutants.

#### SUPPORT BRACKET

The distance between supports is of 1.2 m and the maximum load is of 10Kg/m.

#### LIGHT DUTY SUPPORT BRACKET

The distance between supports is of 1.2 m and the maximum load is of 2Kg/m.

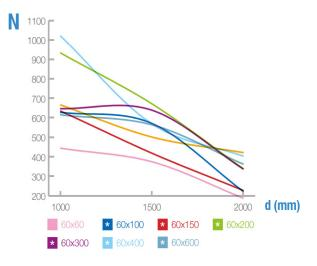
#### **EARTH BONDING**

For earth bonding requirements please refer to the current Wiring Regulations BS7671 and all current amendments.

#### ALLOWABLE WORKING LOAD AWL (N/M)

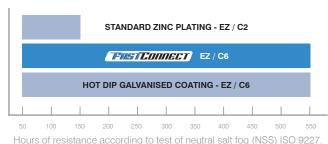
The allowable working load (AWL) is the maximum load which can be applied during normal use, without danger. Therefore, the workload shall always be less than the AWL.

The AWL of our products are calculated in accordance with BE EN 61537.



AWL = (NEWTONS/M); D = DISTANCE BETWEEN SUPPORTS (MM)1 NEWTON = 0.102 KG.

## NEW INNOVATIVE PLATED FINISH OFFERING SUPERIOR PROTECTION AGAINST CORROSION



#### HIGHER CORROSION RESISTANCE

550 hours of resistance according to test of neutral salt fog (NSS) ISO

#### HIGHER CORROSION RATING ACCORDING TO PRODUCT STANDARD IEC 61537

Class 6.

#### **GREENER COATING**

The final solution requires less chemicals, with lower levels of discharge of metal in the wastewater. Reduces costs and environmental impact.

**Tamlex** presents its new anti-corrosion coating applied to the basket tray. After a long period of research and development with specialists in the field, the result is a superior galvanic coating. Iridescent, fluoride-free with much higher quality to the previous electro zinc and dichromate electrozinc.



Bends



Electrical Continuity Coupler Can Be Easily Removed and FN 61537 Repositioned



FastConnect Coupler Included



Safety Edge To Avoid Damage To Cables




Harcourt Halesfield 15 Telford Shropshire, TF7 4ER

**1** 01952 586 689

www.tamlex.co.uk

**f** Tamlex

# **THSTCONNECT**





Colours are reproduced as accurately as photographic and printing processes allow and may not exactly match the actual products.

